

# NAFA Islamic Principal Protected Fund-I (NIPPF-I)

MONTHLY REPORT (MUFAP's Recommended Format) Unit Price (31/03/2015): Rs.112.8690

March 2015

Performance %							
Performance Period	March 2015	FYTD 2015	Rolling 12 Months	Since Launch* March 05, 2014			
NAFA Islamic Principal Protected Fund-I (NIPPF-I)	(4.3%)	11.0%	14.4%	12.9%			
Benchmark	(3.0%)	2.7%	6.4%	6.0%			
* Annualized Return							

All Other returns are Cumulative

[Returns are net of management fee & all other expenses]

### **General Information**

Launch Date: March 5, 2014 Fund Size: Rs. 1,596 million

Shariah Compliant - Open-end - Capital Type:

Protected Fund

Dealing Days: Daily - Monday to Friday (Mon-Thr) 9:00 A.M to 5:00 P.M Dealing Time: (Friday) 9:00 A.M to 5:30 P.M

Settlement: 2-3 business days Pricing Mechanism: Forward Pricing Back end: 0% Load: Management Fee: 2% per annum

Risk Profile: Low

Lahore Stock Exchange Listing:

Central Depository Company (CDC) Custodian & Trustee: Auditors:

A. F. Ferguson & Co. Chartered Accountants

Benchmark: Daily weighted return of KMI-30 index &

Islamic Bank Deposits based on Fund's

actual allocation. Sajjad Anwar, CFA

Fund Manager: AM2+ by PACRA (High Investment Asset Manager Rating:

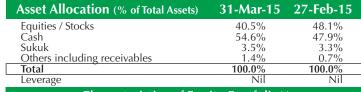
Management Standards)

# **Investment Objective**

The objective of NAFA Islamic Principal Protection Fund-I is to earn a potentially high return through dynamic asset allocation between shariah compliant Equities and Money Market investment avenues, while providing principal

#### **Fund Manager's Commentary**

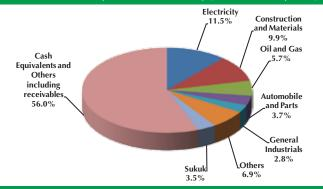
Since inception, NIPPF- I has generated a cumulative return of 13.9% versus 6.4% return of the Benchmark. The current equity exposure stands at around 41%. Key holdings of the Fund belong to Construction & Materials, Electricity and Oil and Gas sectors. The Fund can invest up to 50% in equities. We are confident that the Fund will generate good returns considering the improved macroeconomic and political outlook and built in dynamic equity allocation mechanism of the Fund.



# Characteristics of Equity Portfolio\*\*

	PER	PBV	DY
NIPPF-I	8.2	2.5	6.2%
KMI-30	9.2	2.2	6.7%
D   1.14E41			

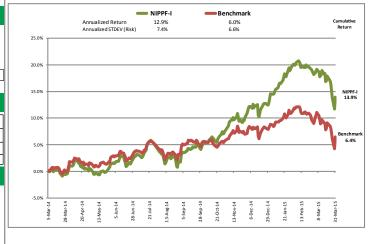
# Asset Allocation (% of Total Assets) (as on 31 March, 2015)



### WORKERS' WELFARE FUND (WWF)

The scheme has maintained provision against Workers' Welfare Fund's liability to the tune of Rs 4,507,592/-If the same were not made the NAV per unit/ last 1 year return of scheme would be higher by Rs 0.3189/0.32%. For details investors are advised to read Note 8 of the Financial Statements of the Scheme for the half year ended December 31, 2014.

Notes: 1) The calculation of performance does not include cost of front end load. 2) Taxes apply. Further, tax credit also available as per section 62 of Income Tax Ordinance.



### Top Ten Holdings (as on 31 March, 2015)

Name	Asset Class	% of Total Assets			% of Total Assets
Hub Power Co Ltd	Equity	4.8%	Thal Ltd	Equity	2.2%
Kot Addu Power Co Ltd	Equity	4.6%	Pak Petroleum Ltd	Equity	2.1%
GOP Ijara Sukuk XII	Sukuk	3.5%	Engro Corporation Ltd	Equity	2.0%
Maple Leaf Cement Ltd	Equity	3.0%	Lucky Cement Ltd	Equity	2.0%
D G Khan Cement Co Ltd	Equity	2.3%	Indus Motor Company Ltd	Equity	1.7%

### Name of the Members of Investment Committee

Dr. Amjad Waheed, CFA Sajjad Anwar, CFA Syed Suleman Akhtar, CFA Asim Wahab khan, CFA Muhammad Ali Bhabha, CFA, FRM Muhammad Imran, CFA, ACCA

Disclaimer: This publication is for informational purposes only and nothing herein should be construed as a solicitation, recommendation or an offer to buy or sell any fund. All investments in mutual funds are subject to market risks. The NAV based prices of units and any dividends/returns thereon are dependent on forces and factors affecting the capital markets. These may go up or down based on market conditions. Past performance is not necessarily indicative of future results. Please read the Offering Documents to understand the investment policies and the risk involved. Capital protection only applies to unit holders who hold their investments until initial maturity of two years